





Older Tenants, Advocacy and Research-based Tools

Presentation to Council of Christian Social Services and the Tenants
Advocacy Network

Bev James (PP&R) and Kay Saville-Smith (CRESA)

13 December 2017

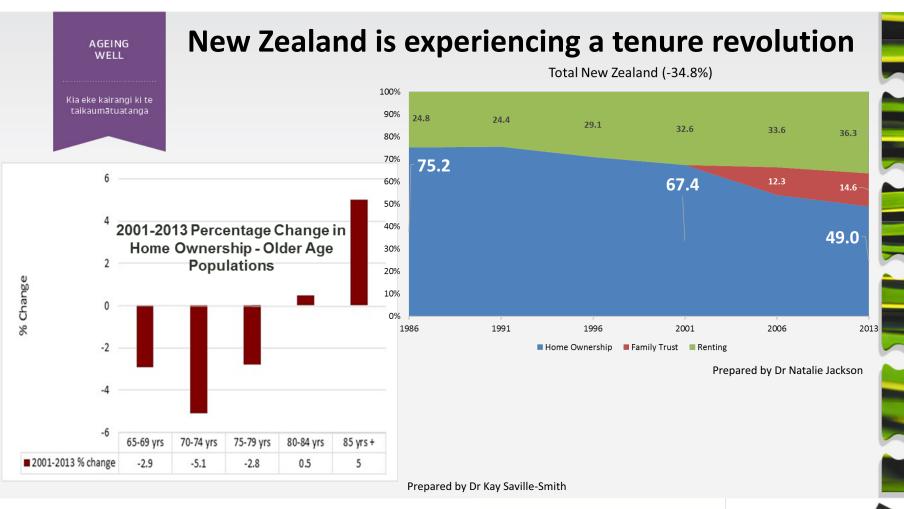












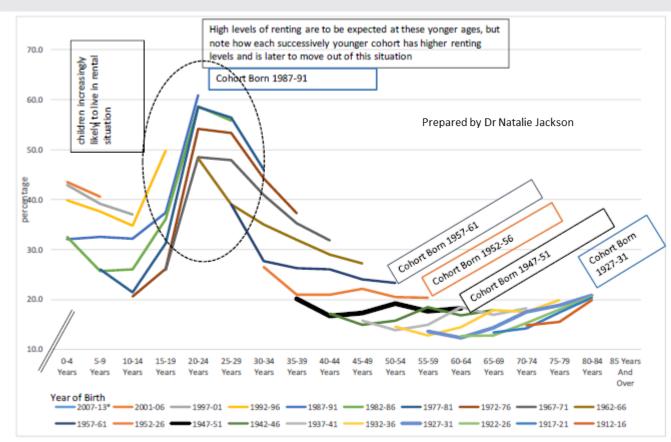






AGEING WELL

Kia eke kairangi ki te



*From 2006 (inclusive), those living in a Family Trust home have been added to those living in a home they own. ** advance each final observation/age group by 5 years







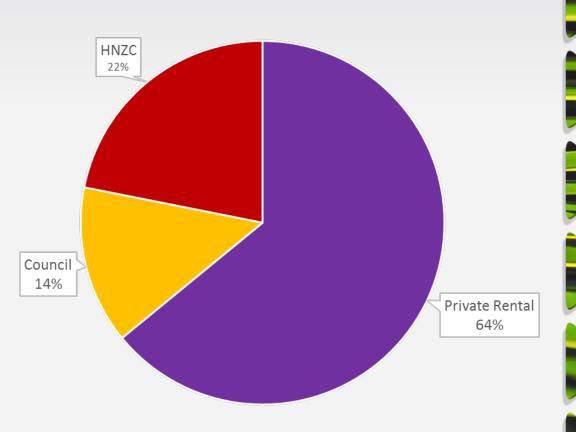




AGEING WELL Kia eke kairangi ki te taikaumatuatanga

Landlords and Older Renters 2013 Census

The Private Rental Market is the Major Provider of Rental Accommodation to Older People





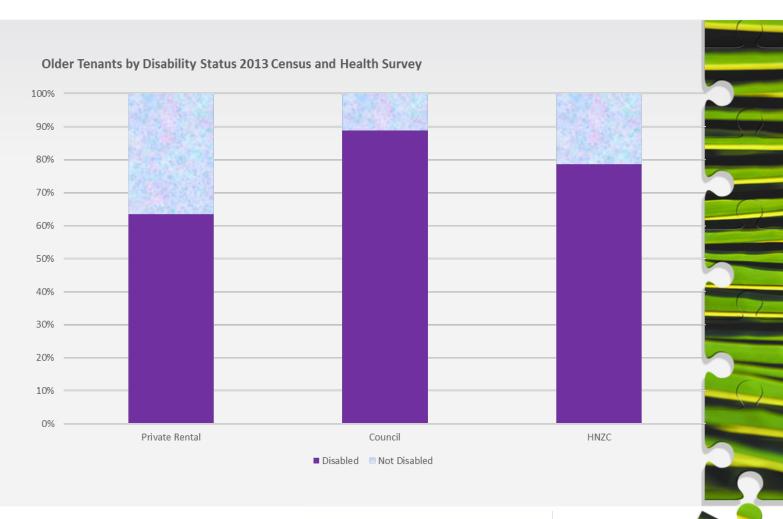






AGEING WELL Kia eke kairangi ki te taikaumatuatanga

Older tenants report poor health









Health and Older Renters

GOOD HOMES
FOR GOOD LIVES
Empowering housing decisions as we age

(Health Services Research Centre, VUW - Health Survey 2012/13, 2013/14, 2014/15)



- Home owners aged 55+ averaged 3.9 **GP visits** in the past year compared with 4.7 for private renters and 5.7 for public renters
- Although public renters visited their GP most often on average, they were also most likely to report they had **not** visited their GP because of cost (25%) or **not** collected a prescription item because of cost (20%)
- Home owners aged 55+ averaged 1.4 **ED visits** in the past year compared with 1.8 for private renters and 2.2 for public renters



TABLE 1: PHYSICAL AND MENTAL HEALTH BY TENURE FOR PEOPLE AGED 55+ (REPORT HAVING BEEN TOLD BY A DOCTOR THEY HAVE THE CONDITION)

	HOUSING TENURE						P-VALUE: PRIVATE	P-VALUE:
	Public renters		Private renters		Homeowners/family trust (HO/FT)		AND PUBLIC RENTERS	AND HO/FTS
	º/o	95% CI	0/0	95% CI	%	95% CI		
Had a heart attack	16.1	(13.6, 19.0)	9.4	(8.0, 11.0)	7.5	(7.0, 8.1)	0.0000	0.0187
Angina	14.7	(12.2, 17.5)	10.3	(8.8, 12.0)	7.4	(6.9, 8.0)	0.0052	0.0013
Heart failure	9.2	(7.5, 11.2)	5.5	(4.5, 6.8)	4.3	(3.9, 4.8)	0.0008	0.0545
Any other heart disease	20.8	(17.6, 24.4)	15.0	(12.8, 17.6)	14.3	(13.5, 15.2)	0.0094	0.5730
Stroke	10.3	(8.2, 12.9)	5.6	(4.3, 7.3)	3.5	(3.1, 3.9)	0.0017	0.0063
Diabetes	27.1	(23.5, 30.9)	14.5	(12.2, 17.1)	11.4	(10.7, 12.1)	0.0000	0.0170
Asthma	28.4	(25.2, 31.9)	18.1	(16.0, 20.4)	14.5	(13.6, 15.4)	0.0000	0.0023
Arthritis	43.4	(39.7, 47.2)	37.5	(34.9, 40.1)	36.8	(35.7, 37.9)	0.0131	0.6619
Chronic pain	41.0	(37.1, 45.0)	33.2	(30.5, 36.2)	29.1	(28.0, 30.2)	0.0016	0.0060
Depression	24.4	(21.1, 28.0)	19.9	(17.9, 21.9)	14.4	(13.6, 15.3)	0.0234	0.0000
Anxiety disorder	14.2	(11.7, 17.2)	10.1	(8.6, 11.8)	7.1	(6.5, 7.8)	0.0094	0.0007









Issues for Older Tenants




Can be the same as for any other tenant but also specific to older tenants



- Many are not used to being tenants they don't know the ropes
- Online applications Not easy for older people
- Rentals are almost always unaffordable
 - Pressure to move
 - Use of TAPs rather than AS
- Rentals are often insecure
 - Use of 42 day notices
 - Low elasticity
 - Older people are liked by landlords but needs poorly understood
- Tenancy can be de-stabilised by need for:
 - Repairs and maintenance
 - Home modifications
 - Hoarding
 - Financial abuse and scams
 - Changes in capacity neither landlords nor tenants are always aware of financial assistance for gardening etc.









SCieNCE Tools and Guidance





- Older Tenant decision-support tool
 - Refine and adapt "My Home My Choices"
 - Tenancy information and rights
 - Where to access support, services and information
- Landlord tool dwelling checklist
 - Adapt the Goodhomes repairs and maintenance tool
 - Key things the dwelling needs to have to keep older tenants safe and comfortable
- Landlord tool tenancy support
 - What they need to know about older tenants
 - Indicators that something is wrong
 - Where to go for information about older people's services and needs
 - Best practice





